

YOUR PARTNER THAT HELPS YOU GO ON AND ON AND ON....

JAPANESE QUALITY. UNMATCHED DURABILITY AND RELIABILITY.

LONG RANGE

ISUZU

DAAX



YEARS OLD BUT STILL MAKING HISTORY.















72 KB/FASTER



2001 TT E DELLA 2002

ISUZU D-MAX



ISUZU D-MAX LAUNCHED (MADE IN INDIA)







2020 **BS6 FACELIFT**

LAUNCH



THE 1st MILLIONAIRE

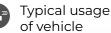


*Vehicle to vehicle performance will vary



COVERED!

9	Location
---	----------



n MADURAI

Daily interstate / intercity trips to various airports in Tamil Nadu and Kerala to deliver export shipments of flowers.



STRONG RELIABLE

DURABLE COMFORTABLE



SPECIAL APPLICATIONS

Whatever your business need, the Isuzu global pickup has a solution.



Images shown are for reference purposes and built by external body builders*. T&C apply*.

UNLEASH POTENTIAL, DRIVE SUCCESS



SUPER STRONG PERFORMANCE TO MAXIMISE YOUR POTENTIAL.






Cleaner, greener, powerful & proven engine with VGS technology For unbeatable performance.



Low 6.3 m turning radius For precise and smooth drivability.



Refined 5-speed gearbox with overdrive For smoother and more efficient drivability and transmission longevity.



Large wheels (40.64 cms.) For optimum traction and load-bearing.

LIVES SUPER LONG, SUPER STRONG.



High tensile steel body Provides superior strength and ruggedness for the long run.





Stronger suspension* To provide optimum load carrying capability.



Protective all-round electro-deposition coating Prevents rusting and leads to a long-lasting life.



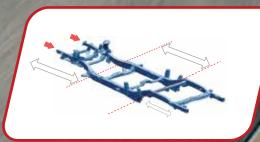
Graphite coated pistons Leads to longer engine life by preventing wear and tear during cold starts.



Tested for over 40 LAKH km[#] Making the D-Max an extremely reliable vehicle.

*Image shown is for representation purpose only. #40 LAKH km is the sum of distance covered under various test conditions in multiple vehicles.

THE CONFIDENCE OF SUPER STRONG SAFETY.



Collapsible chassis with crumple zones Provides more safety to occupants during front and rear collisions.



Efficient braking system 26.6 cm brake boosters, ventilated disc and twin pot calipers.



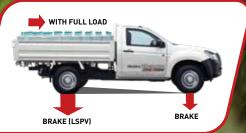
Cross-car front beam and side-door intrusion beams Provides added safety from front and side impacts.



Collapsible steering column Additional safety for the driver in the event of a frontal collision.



Underbody protection kit Steel skid plate and engine bottom guard to safeguard the key vehicle aggregates.



LSPV (Load Sensing Proportioning Valve) Intelligent braking system that corresponds to the load and reacts accordingly preventing wheel skidding.

SUPER COMFORTABLE LIKE AN SUV, SUPER STRONG LIKE A TRUCK.



Fabric seat covers When style meets comfort.



Guiet and spacious cabin Well insulated cabin with superior space that provides best-in-class cabin comfort.



Car-like interiors High quality and durable fitments with excellent finish.



Multiple storage spaces More space while on the go.



AC^{*} with blower, heater, dust and pollen filter Maximum comfort for all occupants.



Ergonomic cabin controls For easy access to all controls.

*AC variants

SUPER STRONG PERFORMANCE IN ALL CONDITIONS.



Multi-Information Display (MID)

Advanced MID gives driver information about vehicle performance parameters. Odo meter, Speedometer, digital speed read out, instant mileage and average mileage, ambient temperature, elapsed time, current fuel range, DPD level indicator, AdBlue level indicator. Car like electroluminescent Instrument cluster



Brake Override System

An intelligent system that reacts to panic braking of the vehicle, even when the accelerator is pressed with the brakes.



High contrast and stylish instrument cluster Modern instrument cluster providing optimum visibility during day and night.

Rear parking sensor Maximum ease of parking.



High mount stop lamp Provides extra precaution for the vehicle approaching from the rear.



Variable speed Intermittent Wipers Interval between wiper sweeps can be adjusted within a range of approximately 1.5 to 15 seconds. Better visibility during driving in rainy conditions. Enhanced safety

Co-passenger sliding seat Better comfort and ease for the co-passenger in the front seat.



SPECIFICATIONS

						D MAY 15	NEW	DMAX	
Model	D-MAX 1.7		D-MAX 1.2		Features	D-MAX 1.7 Flat Deck/ CBC High	D-MAX 1.7 CBC Std	D-MAX Flat De CBC Hi	
Deck Type	Flat Deck	CBC High	CBC Std	Flat Deck	CBC High				00011
Type 4 Cylinder, Common Rail, VGT Intercooled Diesel						COMFORT/ CONVENIENCE			
Туре	4	Cylinder, Comm	-	ercooled Diesel		Power Steering with Tilt Adjustment	•	•	•
Cubic Capacity	2499 cc					Blower with heater	•	-	•
Engine Max Power	58 kW/78 hp @ 398 rad/s (3800 rpm)					Air Conditioner (Optional)	•	-	•
Engine Max Torque	176 Nm @ 157 - 251 rad/s (1500 - 2400 rpm)					Dust & Pollen Filter	•	-	•
Emission level	BS6 Stage II					Seat-belt Height Adjuster	•	•	•
	Transmission					Fabric seats and Moulded Roof Lining		•	•
Na afarrada						Clutch Footrest	•	-	٠
No. of speeds	5 Speed					Advanced Electroluminiscent Multi Information Display console	•	•	•
Shift Type	Manual					ORVMs with Adjustment Retention	•	•	•
	Suspension				Co-driver seat sliding	•		•	
Front	Double Wishbone, with Coil Springs & stabilizer					Vinyl Floor Cover			•
Rear	Semi-Elliptic Leaf Spring					Sun Visor for Driver and Co-driver		Driver only	•
	1	Wheel				Gear Shift Indicator		Driver only	
Wheel Rim Size						Large A-Pillar assist grips		-	
	16 x 6.5J-33					Large A-Fillar assist grips	-	-	
Tyre Size	215/75R 16 LT 205R16C						UTILITY	1	1
Tyre Type			Radial			Multiple Storage Compartments	•	•	•
	Brakes and Steering					Retractable Cup and Coin holders on Dashboard	•	•	•
Brake Type	Hydraulic Brake with large booster (26.67 cm) and LSPV					Door Trims with Bottle Holder & Pock	et 🔹	•	•
Front Brake	Ventilated Disc with Twin Pot Caliper					Twin Glove Box	•	•	•
Rear Brake	Drum					2 Speakers with pre-wiring	•	_	•
Steering Typre	Hydraulic Power Assist with Tilt Adjustment					(A/c variant only)	-	-	
	1	Dimensions				Isuzu Vehicle Health Report	•	•	•
Overall Vehicle (LxWxH) mm	5375x1860x1830			5375x1860x1800	5045x1860x1790	SAFETY/ SECURITY			
Wheelbase	0070010000000	30432100021000	3095 mm	00702100021000	00100100000000	Hydraulic Brake with large booster (26.67 cm) and LSPV	•	•	•
	2//0-1725-510	*	*	2440x1725x510	*	Ventilated Front Disc Brake			
Cargo Deck Inner (LxWxH) mm Turning Circle Radius	2440x1725x510	*	6.3 m	2440x1725x510	*	with Twin Pot Caliper	•	•	•
Ground Clearance			160 mm			Brake Override System	•	•	•
Ground clearance			160 mm			Variable Intermittent Windshield Wip		•	•
	Capacity					Chassis & Cabin with Crumple Zones	•	•	•
Fuel Tank	55 litre					Cross Car Front Beam	•	•	•
DEF Tank	14.7 litre					Door Side Intrusion Beams	•	•	٠
Seating capacity	apacity D+1					Steel Skid Plate & Engine Bottom gua	rd •	•	•
	Weight				Collapsible Steering Column	•	•	•	
Povload	1650 kg	1850* kg	1865* kg	1180 kg	1380* kg	Rear Parking Assist System	•	•	•
Payload	1050 Kg	2	1005° KY		2	Warning Lights & Buzzers	•	•	•
GVW		3490 kg		2990		ELR Seat Belts	•	•	٠
Kerb Weight	1840 kg	1640 kg	1625 kg	1810 kg	1610 kg	Large Tyres (40.64 cm)	•	•	•



ISUZU MOTORS INDIA PRIVATE LIMITED 9th Floor, Prestige Centre Court - Office Block, Nexus Vijaya Mall, No. 183, N. S. K Salai, Vadapalani, Chennai - 600 026, Tamil Nadu, India. Toll Free No.: 1800 4199 188



Disclaimer–Isuzu Motors India Pvt. Ltd. ("Isuzu") reserves the right to alter or discontinue any specification or any detail of the vehicle (including interiors or approved genuine accessories) without any prior information/notice to existing or prospective customers. Isuzu also has the right to permanently or temporarily discontinue manufacturing of any vehicle or model without any prior information/notice to existing or prospective customers. The specifications and details provided are authentic as on the date* of the printing/publication of this information. Kindly check with Isuzu Dealers for the latest/updated information on the specifications and/or any other details including details of vehicle price and approved genuine accessories. There could be slight variations in the colour of the actual vehicle body/interiors/genuine approved accessories and the colour seen in the printed photos. Kindly contact your nearest Isuzu Dealer to know and feel the exact colour of the vehicle body/interiors/genuine accessories. Certain parts of the vehicle seen in the printed photo are Accessories. These Accessories are not part of the vehicle being sold to the customer. Accessories have to be purchased separately. Isuzu advices to use only approved genuine accessories and not to use any non-genuine fitments. Please contact our dealers for details of approved genuine accessories/fitments. All our vehicles manufactured after 1st April 2020 are compliant with Bharat Stage 6 Stage 2 emission norms. 'Date of going to print – 18th September, 2024.